60 cm, WINE CELLAR, 0FW Model BUILT-IN

X-PRO® SERIE







FEATURES

- Made in Italy.
- Aisi 304 stainless steel body.
- Stainless steel interior finish
- Antibacterial stainless steel interior.
- Provent ventilation system encourages uniform distribution of cold air in all fridge compartments by laterally circulation air.
- Equilance: dual movemenet patented hinge with self balancing movement ensures stability and resistance.
- Optiview: multi LED light array (top and side interior) provides brilliant illumination to the entire interior.
- Smart touch TFT display
- Acoustic and visual signals
- Total no frost 100% automatic system
- Isulated variavle speed compressors manteins precision temperature control with low vibration.
- Sabbath mode
- Front and rear adjustable feet up to 25 mm.
- Two indipendent climatic zone.
- Deep capacity within a standard depth is achieved by a side mounted evaporators, wich leaves grater interior space.
- Full range of models and configurations (45, 60, 75 and 90 cm). Can easily be combined and configured with other Fhiaba fridge, freezer, wine cellar models to fit your kitchen needs.
- Triple-pane, bronzed glass door guarantees maximun protection from harmful UV light rays.
- Soft close mechanisms on every oak wine rack.
- Humidity control

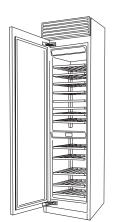
| GENERAL PROPERTIES | |
|---|-----------|
| Reversible door | NO NO |
| Equilance | YES |
| SoftClosing Runner | YES |
| Low vibration | YES |
| Optieview (LED light spots) | YES |
| Shelves | 13 |
| Slide-out shelves | YES |
| Type of shelves | WOOD |
| Door Bins | |
| Fridge drawers type | |
| Fresco/LowTemp Drawers | |
| Bottom drawers | |
| Full Extension shelves 90° door opening | YES |
| Full Extension drawers 90° door opening | NO NO |
| Defrost Process | AUTOMATIC |
| Ice maker with water filter | NO NO |
| Door Open Alarms | YES |
| Humidity control | YES |
| Active carbon filter | YES |
| Air filter control | NO NO |
| Shopping Fridge | NO |
| Shopping Freezer | NO NO |
| Power Failure Function | YES |
| | |

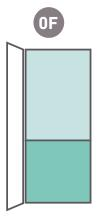
60 cm, WINE CELLAR, 0FW Model

BUILT-IN

X-PRO® SERIE

PRODUCT DETAIL







| 1 | ח | 2 | M |
|---|-----------------------|---|-----|
| | $\boldsymbol{\smile}$ | _ | 1.1 |

wine cellar

D = door

M = separate microclimates

Filaba

| CAPACITY | |
|---|-----|
| Volume Compartment 1 (L) | 352 |
| Volume Compartment 2 (L) | |
| Volume Compartment 3 (L) | |
| Total Net Volume (L) | 352 |
| Total Gross Volume (L) | 364 |
| Compartment 1 / Upper wine cellar capacity (bottles) | 48 |
| Compartment 2 / Lower wine cellar capacity (bottles) | 30 |
| Compartment 3 / Bottom wine cellar capacity (bottles) | - |
| | |

| TECHNICAL DETAILS | |
|--------------------------------------|---------------------------|
| Absorbed power (W) | 175 |
| Total absorbed current (A) | 1.2 |
| Voltage (V) | 220-240V |
| Frequency (Hz) | 50-60 Hz |
| Power Cord Length (mm) | 2 |
| Plug Type | Tipo F (Schuko) 16A IEC13 |
| Climatic class | SN/T |
| Noise level (dB) | 41 |
| Refrigerant (gas) | R600a |
| Water connection / female attachment | |
| | |
| | |
| | |

| EFFICIENCY | | |
|---|--------------|--|
| New Energy Label class | G | |
| Energy consumption (kWh/year) | 169 | |
| | | |
| DIMENSIONS & WEIGHT | | |
| Height of the product (closed weels) (mm) | 2120 | |
| Adjustable feet height (mm) | 25 | |
| Width of the product (mm) | 599 | |
| Depth of Product without handle (mm) | 640 | |
| Wall cavity height (mm) | 2134 | |
| Wall cavity width (mm) | 600 | |
| Wall cavity depth (mm) | 650 | |
| Net Weight (kg) | 134 | |
| Gross Weight (kg) | 156 | |
| | | |
| TEMPERATURE RANGES | | |
| Climatic compartments | 1 | |
| Compartment 1 / Upper temperature (°C) | from 4 to 18 | |
| Compartment 2 / Middle temperature (°C) | from 4 to 18 | |
| Low temp zone | NO | |
| Compartment 3 / Low temperature (°C) | | |
| Dual zone | NO | |
| | | |
| | | |
| | | |

60 cm, WINE CELLAR, 0FW Model

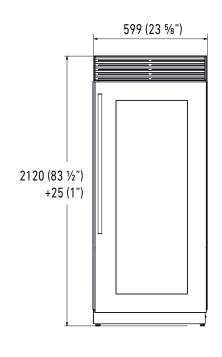
BUILT-IN

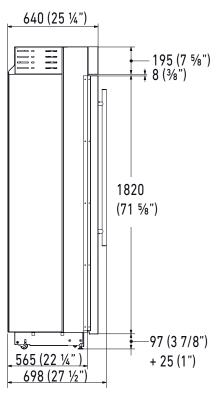
X-PRO® SERIE

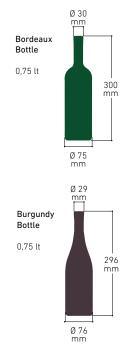
PRODUCT SPECIFICATIONS AND DIMENSIONS

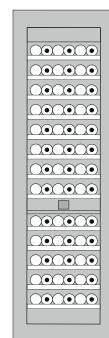
FRONT VIEW





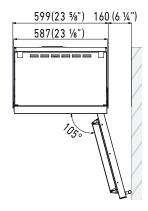




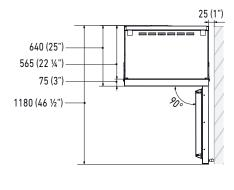


Finalia

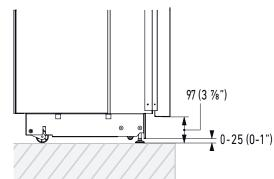
TOP VIEW, HINGE 105°



TOP VIEW, HINGE 90°



PLINTH SIZE





For installation specifications, please consult with Fhiaba. For optimum installation, we recommend using the actual product as the best guide.



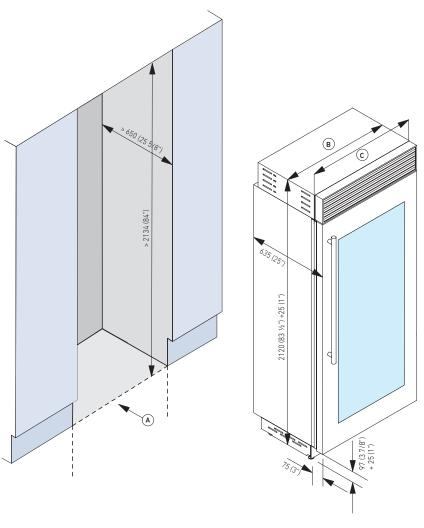
Based on the adjustment of the feet and the height of the panel from the floor, the customer defines the perforated plinth to be installed on the equipment.

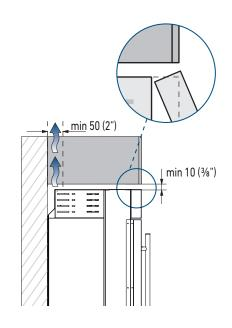
60 cm, WINE CELLAR, 0FW Model **BUILT-IN**

X-PRO® SERIE

NICHE SPECIFICATIONS AND DIMENSIONS

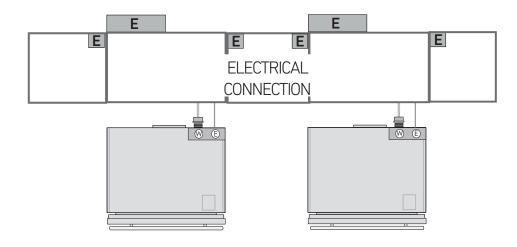






| TECHNICAL DATA | |
|--|-----|
| Niche Width A (mm) | 600 |
| Unit Width B (mm) | 587 |
| Unit Width with lateral frames C (mm) | 599 |

Electrical and Water connection



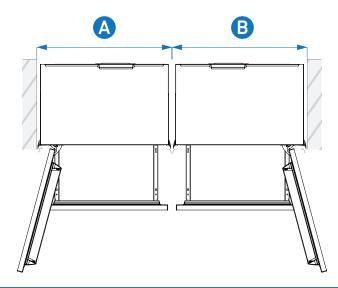
60 cm, WINE CELLAR, 0FW Model BUILT-IN

X-PRO® SERIE

INSTALLATION INFORMATION



Niche dimensions for combined installation



| | | | Α | | |
|---|-----------|--------|--------|--------|--------|
| | unit size | 45 | 60 | 75 | 90 |
| | 45 | 90 cm | 105 cm | 120 cm | 135 cm |
| В | 60 | 105 cm | 120 cm | 135 cm | 150 cm |
| | 75 | 120 cm | 135 cm | 150 cm | 165 cm |
| | 90 | 135 cm | 150 cm | 165 cm | 180 cm |

ACCESSORIES

- Stainless steel sides panels
- Glass door
- Joining kit
- X-Pro top grille kit
- Stainless steel tubolar handless 30mm
- Extra lenght anti-tipping kit
- Anticondensation kit
- Cleaning kit
- Active carbon filter
- FLD Fhiaba Link Device
- Painting
- 90° Door stop
- Wine kit

- Cheese drawer
- Set of knives
- Prosciutteria kit
- Bottle trap
- Sigar drawer
- Beverage drawer
- Beverage shelf
- Beverage removable shelf
- Chocolate kit



For installation specifications, please consult with Fhiaba. For optimum installation, we recommend using the actual product as the best guide.

